

Date: 24 May 2024 Time: 16:00 hrs

Subject: BULLETIN NO. 3 Document No: 1.3

From: The Clerk of the Course

To: All competitors/crew members

Number of pages: 2 Attachments: 8

Road Book

Owing to flooding, there will be additional Service facilities within Duns Industrial Estate (with landowners' permission) as shown on the attached map.

Revised Road Book pages and Event Schedule are also attached.

The following Time Controls are cancelled:

TC 0, TC 3C (Service In will be combined with TC 3B Regroup Out), TC 6B and TC 10C (Service In will be combined with TC 10B Regroup Out).

Leg 1 will start from TC 0A and Leg 2 will start from TC 6C. Time Cards for each Leg will be distributed at these controls.

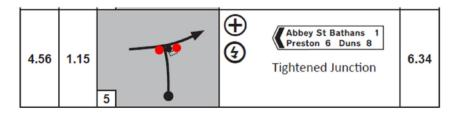
TC 3D and TC 10D are relocated as shown on the attached map.

Competitors should arrive at the ceremonial start (TC 0A) and re-start (TC 6B) no more than 20 minutes before their due start time from these controls, which will be shown on the list of starters published on the Official Notice Board on Sportity.

Target Time for the Road Sections between TC 3B and TC 3D, and TC 10B and TC 10D, is 0 hours 38 minutes, which includes an allowance for refuelling.

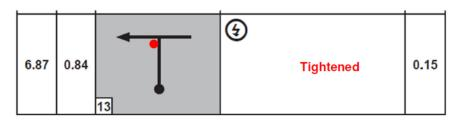
The Road Book should show that SS 2/5 post 5 is further tightened. The correct layout was clearly marked on the road before recce commenced.

SS 2/5 Abbey St Bathans. Road Book Page 18



The Road Book should show that SS 3/6 post 13 is tightened. The correct layout was clearly marked on the road before recce commenced.

SS 3/6 Blackadder. Road Book Page 27



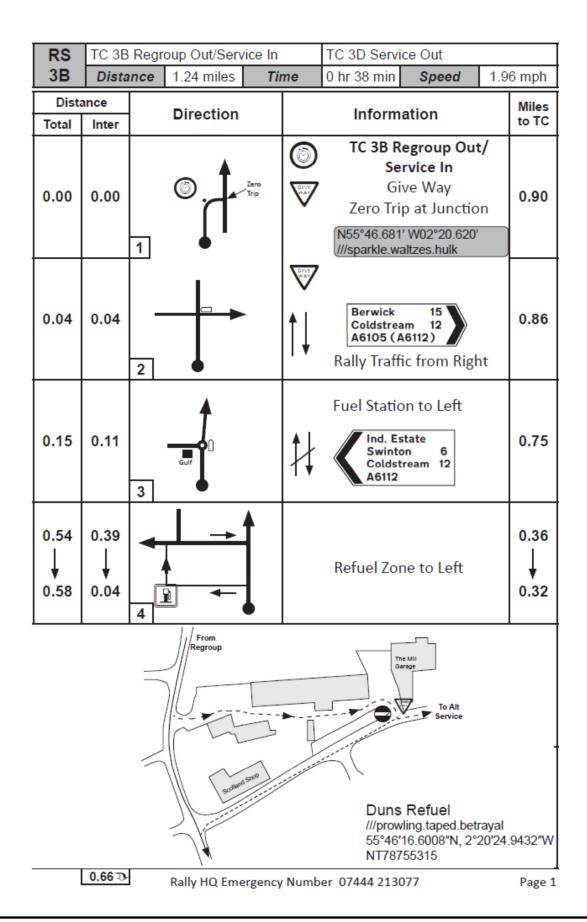
2. Judges of Fact/Driving Standards Observers

onathan C/ ord

A list of Judges of Fact and Driving Standards Observers, with details of the facts to be judged, has been published on the Official Notice Board on Sportity.

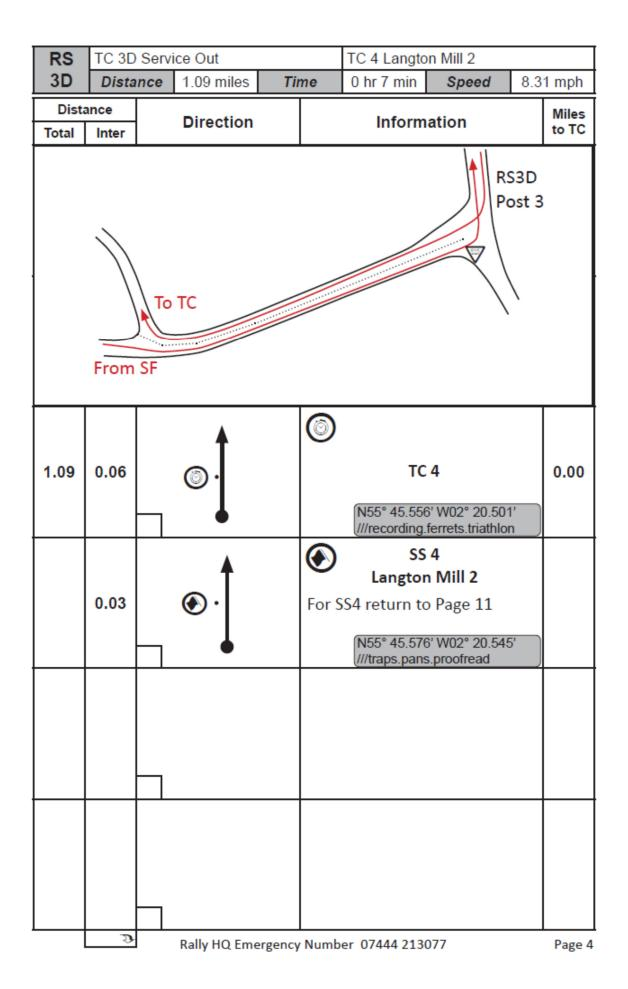
Jonathan Lord

Clerk of the Course



Distance 1.24 miles Time 0 hr 38 min Speed 1.96 mph	RS	TC 3B Regroup Out/Service In				TC 3D Service Out				
Total Inter Direction TC 3D Service Out Hand in Timecard 2 N55° 46.162' W02° 20.298' ///storybook.mouse.stealthier Cheeklaw Business Park TC3D TC3D Service TC3D TC3D TC3D TC3D TC3D TC3D TC3D TC3D	3B	Distance 1.24 miles Time			me	e 0 hr 38 min Speed 1.9				
Total Inter 1.24 0.66 TC 3D Service Out Hand in Timecard 2 N55° 46.162' W02° 20.298' ///storybook mouse.stealthier Cheeklaw Business Park TC 3D Service Out Hand in Timecard 2 N55° 46.162' W02° 20.298' ///storybook mouse.stealthier From Alt Service TC 3D Service Out Hand in Timecard 2 TC 3D Service Out Hand in Timecard 2 N55° 46.162' W02° 20.298' ///storybook mouse.stealthier	Distance			<u> </u>			lf	-4:		Miles
Service Out Hand in Timecard 2 0.00 N55° 46.162' W02° 20.298' ///storybook mouse stealthier Cheeklaw Business Park TC10D TC3D TC10D From Alt Service	Total	Inter		Direction			Intorm	ation		
To TC 4 & TC10D From	1.24	0.66	5)	0	Service C Hand in	Timecard 2	3'	0.00
To TC 4 & TC10D From										
		/ ',	Pa TC 4 & C11	No.	TC10	D (S)	snapping.negotiato	ors.broom	Se	

RS	TC 3D	O Service Out			TC 4 Langton Mill 2					
3D	Distance 1.09 miles Time		me	0 hr 7 min Speed 8.3			1 mph			
Dista	ance		Direction			lu fa vua	ation.		Miles	
Total	Inter	Direction				Information				
0.00	0.00	1			0	TC 3D	Service Out		1.09	
0.07	0.07	2	T		†		e Ind. Est. ve Way		1.02	
0.69	0.62	3							0.40	
0.94	0.25	4			turni	Gavinton to RHS of rang in cars crossinging	oad when		0.15	
1.03	0.09			•	#				0.06	
	0.063		Pally HO Ema	rgons	Numb	er 07444 213(0.77		Page 3	



RS	Service Field							
	Dista	Distance		Tiı	me Speed			
Dista	ance							Miles
Total	Inter		Direction			Inform	nation	to TC
0.00	0.00	5	T					0.31
0.24	0.24	1	<u> </u>	*				0.07
0.28	0.04	+	-				Business Par	0.03
0.31	0.03				(2)	TC 3D	Service Out	0.00
	\$, p.	ally HO Ema	progen	Numb	er 07444 213	077	Page 5

Jim Clark Memorial Rally 2024

T.S 2.0

Leg	1 30 second intervals				24th May
TC SS	LOCATION	SS Dist mls	Liaison Dist mls	Target Time	1st Car Due
RZ0	Refuel				
	Distance to next refuel	19.89	29.49		
0A	Ceremonial Start - Duns Square				18:00
1			1.66	80:00	18:08
SS 1	Langton Mill 1				18:11
SF1		1.97			
2			12.72	00:29	18:43
SS 2	Abbey St Bathans 1				18:46
SF2		10.90			
3	Andrew Cowan		9.83	00:21	19:19
SS 3	Blackadder 1				19:22
SF3		7.02			
3A	Regroup In		4.70	00:12	19:41
	Regroup - Duns Square			00:10	
3B	Regroup Out/Service In				19:51
RZ1	Refuel		(0.58)		
1121	Distance to next refuel	19.89	28.88		
	SERVICE A - Duns	19.89	(28.91)	00:38	
3D	Service A Out		1.24		20:29
4			0.97	00:07	20:36
SS 4	Langton Mill 2				20:39
SF4		1.97			
5			12.72	00:29	21:10
SS 5	Abbey St Bathans 2				21:13
SF5		10.90			
6			9.83	00:21	21:46
SS 6	Blackadder 2				21:49
SF6		7.02			
6A	End of Leg 1 - Duns Square		4.70	00:12	22:08
	TOTAL FOR LEG 1	39.78	58.37	Sunset	21:31

Jim Clark Memorial Rally 2024

T.S 2.0

TC SS	LOCATION	SS Dist	Liaison Dist mls	Target Time	1st Car Due
33	5.1	IIIIS	IIIIS	Tillle	Due
RZ2	Refuel Distance to next refuel	22.50	20.76		
6C	Ceremonial Re-Start - Duns Square	23.50	28.76 1.46	00:15	10:00
7	Ceremonial Re-Start - Duns Square		1.66	00:13	10:08
ss 7	Langton Mill 3		1.00	00.00	10:00
SF7	Langton will 3	1.97			10.11
8		1.57	2.66	00:09	10:21
SS 8	Edrom 1		2.00	00.00	10:24
SF8	Edrom i	7.03			10.24
9		7.00	7.56	00:17	10:49
SS 9	Ayton 1		7.00	00.17	10:52
SF9	Ayton i	7.13			10.52
10		7.10	11.70	00:25	11:25
SS 10	Fogo 1		11.70	00.20	11:28
SF10	r ogo r	7.37			11.20
10A	Regroup In	1.01	3.14	00:10	11:45
10/1	Regroup - Duns Square		0.11	00:10	11.10
10B	Regroup Out/Service In				11:55
	Refuel		(0.58)		
RZ3	Distance to next refuel	23.50	27.21		
	SERVICE B - Duns	(23.50)	(28.18)	00:38	
10D	Service Out	,	1.24		12:33
11			0.72	00:07	12:40
SS 11	Langton Mill 4				12:43
SF11	_	1.97			
12			2.66	00:09	12:53
SS 12	Edrom 2				12:56
SF12		7.03			
13			7.56	00:17	13:21
SS 13	Ayton 2				13:24
SF13		7.13			
14			11.70	00:25	13:57
SS 14	Fogo 2				14:00
SF14		7.37			
14A	Rally Finish - Berwickshire High School		3.26	00:10	14:17
PC14B	Ceremonial Finish - Duns Square		0.65		
	•		Г	Sunrise	04:39
	TOTAL FOR LEG 2	47.00	55.97	Sunset	21:33

TOTALS	OF THE RALLY			
	ss	Liasion	Total	% Special Stages
TOTAL FOR LEG 1	39.78	58.37	98.15	40.53%
TOTAL FOR LEG 2	47.00	55.97	102.97	45.64%
TOTALS	86.78	114.34	201.12	43.15%

